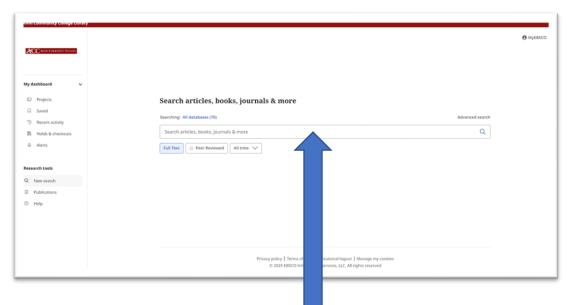
## EBSCO DATABASE HELP SHEET

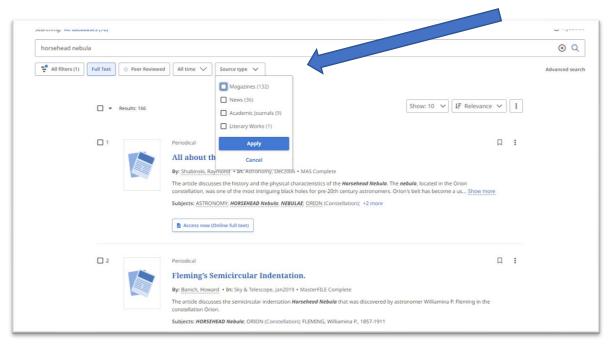
- 1. Go to www.alvincollege.edu/library
- 2. Click on **The Ebsco Databases**: username: **texshare-0203** and password: **TSL\_DoNotUpdate!24su** (copy and paste is best)

**Hooray!** Ebsco is easier to use! Instead of a confusing list of databases to choose from, you have an "all-inclusive" search page:



Simply type in your search term here:

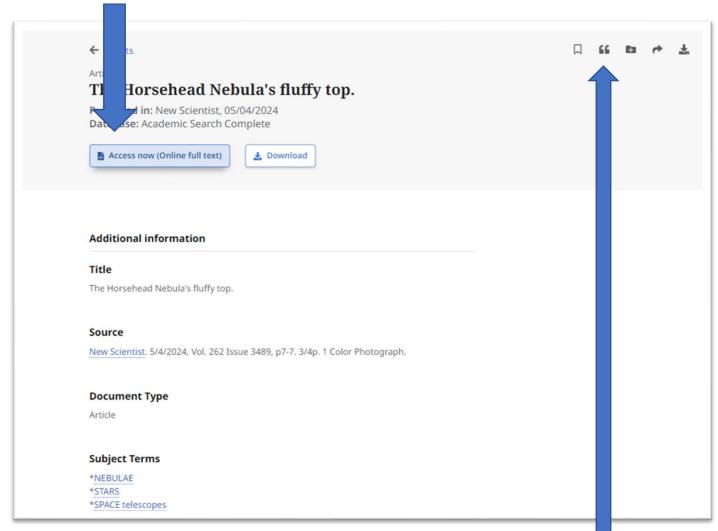
There is an easy menu to manage the results of your search here:



These menus allow you to select "peer reviewed" or narrow the publication date or even what type of source (journal, newspaper, book, etc).

## EBSCO DATABASE HELP SHEET

Your search result will bring up an abstract. To read the full article, find this button and select how you would like to "see" it – online or PDF.



Remember that you can still **cite** the article (ALA, MLA, Chicago, and other styles your professor may ask for) by using the quotation marks symbol in the right corner.

Notes: